

### Baicalein reduces fat accumulation in Caenorhabditis elegans

Jingyi Cheng, Sida Li, and Yeonhwa Park

Department of Food Science, University of Massachusetts, Amherst, MA

### **ABSTRACT**

Baicalein (5.6.7-trihydroxyflavone), a type of flavonoid, is typically found in roots of Scutellaria and Scutellaria lateriflora, Oroxylum indicum (Indian trumpetflower) and thyme. Baicalein is one of active ingredients in some Asian traditional medicine. It has been reported with anti-cancer, antiinflammation, and possible anti-depressant effects. Previously, baicalin, the glucuronide of baicalein, showed anti-obesity and anti-insulin resistance effects. Though study showed baicalin has promising reduction on fat accumulation in high-fat diet fed mice, there is limited reports examining baicalein regarding anti-obesity effects. Thus, the goal of this study was to examine the effect of baicalein on fat metabolism and to determine its underlying mechanisms using Caenorhabditis elegans as a living model system. C. elegans is a eukaryotic, multi-organ nematode that can be easily maintained in the laboratory with non-pathogenic bacterial Escherichia coli OP50 as a food source. C. elegans is significantly anatomically simpler than many of living models and share almost 65% homology with human disease related genes, including those of lipid metabolism. Treatment of baicalein for 48 hours, at 100 µM, significantly decreased the trialyceride levels compared to the control in wild-type C. elegans by ~10% (p= 0.0054). Baicalein had no effects on pumping rate, suggesting baicalein had no effect on food intake. Furthermore, we examined baicalein in three mutants with key genes of lipid metabolism knocked out to determine the pathways of baicalein on fat accumulation. Baicalein had no effect on triglyceride accumulation in daf-16, fat-6, or sbp-1 null mutants. These suggest that baicalein reduced fat accumulation via daf-16. sbp-1. and/or fat-6-dependent mechanisms in C. elegans.

### **METHODS**

### Materials

- Wild-type (N2), daf-16 (GR1307), sbp-1 (CE541) and fat-6 (BX106) null mutant C. elegans were obtained from the Caenorhabditis Genetics Center. (Minneapolis, MN)
- ❖ Infinity™ Triglycerides Reagent and Pierce™ BCA Protein Assay Kit from Fisher Diagnostics Thermo Fisher Scientific (Middletown, VA) Bio-Rad DC protein assay kit from Bio-Rad Co. (Hercules, CA)

#### Treatment

- Control solution prepared with 0.1% dimethyl sulfoxide (DMSO)
- Baicalein treated at 50 μM, 100 μM and 200 μM dissolved in 0.1% DMSO
- Wild-type, daf-16, sbp-1 and fat-6 C. elegans synchronized and incubated at 20°C
- Treatment was administrated to early adult worms for 48 hours

### Measurement

- Triglyceride: Measured by a commercial kit, then normalized by protein level. Values represent means ± S.E. (n = 4, each had about 1,000 worms). Means with different letters are significantly different at P<0.05.</p>
- Pumping rate: Measured by counting pharyngeal contractions of randomly selected 12 worms from each group for 30 seconds.

### **RESULTS**

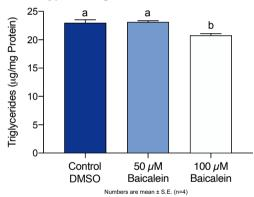
### Body structure of C. elegans



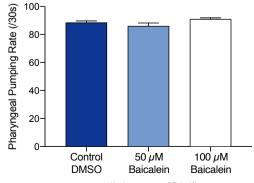
# OH O

Baicalein

## Baicalein at 100 $\mu$ M reduced fat accumulation in wild-type *C. elegans*

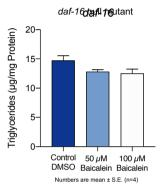


### Baicalein had no effect on pumping rate

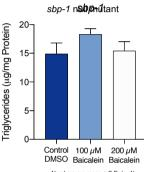


### **RESULTS**

## Baicalein had no significant effect on daf-16, sbp-1 or fat-6 null mutant



fat-6 nut Ptn@tant



Numbers are mean ± S.E. (n=4)

### daf-16 (abnormal DAuer Formation)

- Homolog of human mammalian Forkhead box O transcription factor
- Involved in regulation of metabolism via insulin/ insulin-like growth factor pathway
- sbp-1 (Sterol regulatory element Binding Protein)
- Homolog of human SREBF2 (sterol regulatory element binding transcription factor 2)
- · Involved in lipogenesis
- fat-6 (FATty acid desaturase)
- Homolog of human SCD (stearoyl-CoA desaturase).
- Involved in monounsaturated fatty acid biosynthesis.

### **CONCLUSION**

Control 50 µM

DMSO Baicalein Baicalein

Numbers are mean ± S.E. (n=4)

100 uM

riglycerides (µg/mg Protein)

20-

- > Baicalein at 100 µM reduced fat accumulation without affecting pumping rate.
- Baicalein had no significant effect on daf-16, sbp-1, or fat-6 null mutants C. elegans, suggesting baicalein reduces fat accumulation via daf-16, sbp-1, and/or fat-6-dependent mechanism.
- Additional studies using different C. elegans mutants related fat metabolisms are needed to further determine the exact mechanisms of baicalein on antiobesity effect.

Numbers are mean ± S.E. (n=12)